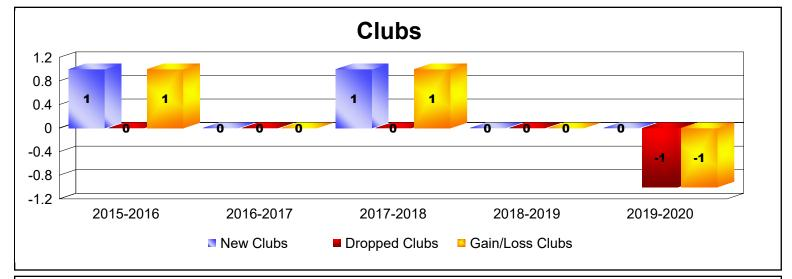
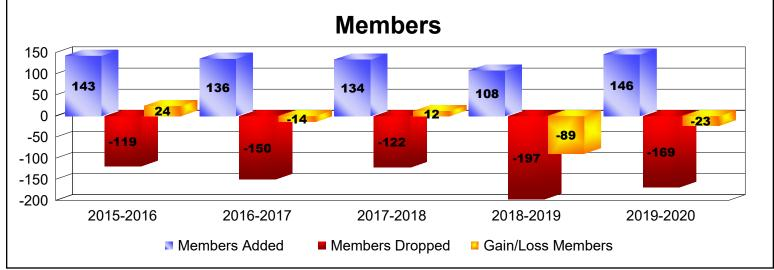
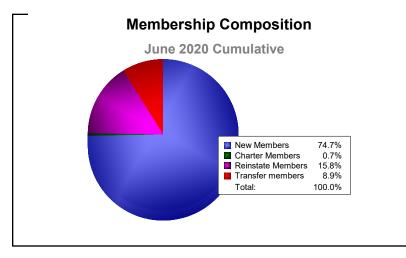
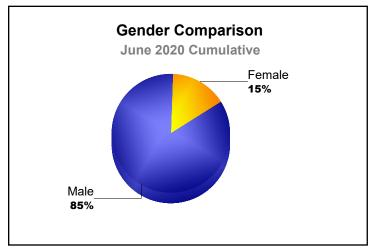
District 110BN As of June 2020 Cumulative

Year	New Clubs	Dropped Clubs	Gain/ Loss Clubs	New Members	Charter Members	Reinstate Members	Transfer Members	Total Member Added	Total Members Dropped	Gain/ Loss Members
2015-2016	1	0	1	109	21	7	6	143	-119	24
2016-2017	0	0	0	129	0	3	4	136	-150	-14
2017-2018	1	0	1	100	22	4	8	134	-122	12
2018-2019	0	0	0	86	0	3	19	108	-197	-89
2019-2020	0	-1	-1	109	1	23	13	146	-169	-23
Average	0	0	0	107	9	8	10	133	-151	-18









MBR0065 Page 1 of 1 7/7/2020 3:42:45AM